

1628843

https://www.phoenixcontact.com/us/products/1628843

Please be informed that the data shown in this PDF document is generated from our online catalog. Please find the complete data in the user documentation. Our general terms of use for downloads are valid.



M23, Coupler connector, series: M23 PRO, straight, shielded: yes, for standard and ONECLICK fast locking system, No. of pos.: 5+PE, contact connection type: Socket, Crimp connection, cable diameter range: 14 mm ... 17 mm, Item is lead-free in accordance with RoHS II without Exemption 6c (Pb < 0.1 %)

Your advantages

- · Solutions with cross-manufacturer compatibility for standard and fast locking systems
- · Modern, consistent design for highly convenient operation
- Easy, cost-effective cable assembly: uniform shielding of M17 to M40

Commercial data

Item number	1628843
Packing unit	1 pc
Minimum order quantity	1 pc
Sales key	AB30
Product key	ABRBBG
GTIN	4055626763279
Weight per piece (including packing)	129.4 g
Weight per piece (excluding packing)	22.22 g
Customs tariff number	85366990
Country of origin	DE



https://www.phoenixcontact.com/us/products/1628843



Technical data

Notes

General	Order crimp contacts 6 x Ø 2 mm separately
General	Please observe the derating curve.
Safety note	
Safety note	WARNING: The connectors may not be plugged in or disconnected under load. Ignoring the warning or improper use may damage persons and/or property.
	 WARNING: Commission properly functioning products only. The products must be regularly inspected for damage. Decommission defective products immediately. Replace damaged products. Repairs are not possible.
	 WARNING: Only electrically qualified personnel may install and operate the product. They must observe the following safety notes. The qualified personnel must be familiar with the basics of electrical engineering. They must be able to recognize and prevent danger. The relevant symbol on the packaging indicates that only personnel familiar with electrical engineering are allowed to install and operate the product.
	 The products are suitable for applications in plant, controller, and electrical device engineering.
	 When operating the connectors in outdoor applications, they must be separately protected against environmental influences.
	 Assembled products may not be manipulated or improperly opened.
	 Only use mating connectors that are specified in the technical data of the standards listed (e.g. the ones listed in the product accessories online at phoenixcontact.com/products).
	 When using the product in direct connection with third-party manufacturers, the user is responsible.
	 For operating voltages > 50 V AC, conductive connector housings must be grounded
	 Ensure that the protective or functional ground has been properly connected.
	 VDE 0100/1.97 § 411.1.3.2 and DIN EN 60 204/11.98 § 14.1.3 are applicable when combining several circuits in a cable and/or connector
	 Only use tools recommended by Phoenix Contact
	 The installation notes/Design In documents online on the download page at phoenixcontact.com/products must be observed for this product.
	 Operate the connector only when it is fully plugged in and interlocked.
	 Ensure that when laying the cable, the tensile load on the connectors does not exceed the upper limit specified in the standards.
	Observe the minimum bending radius of the cable. Lay the cable without twisting it.
	 The connector warms up in normal operation. Depending on the ambient conditions, the surface of the connector can continue to



1628843

https://www.phoenixcontact.com/us/products/1628843

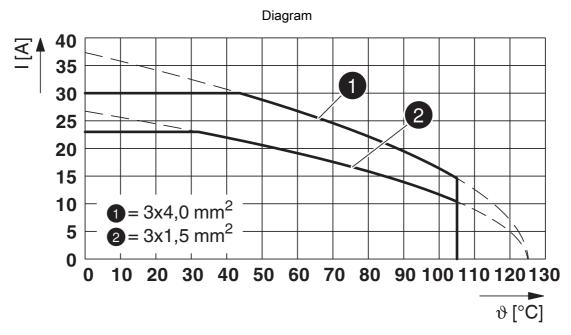
	warm up. In this case, the user is responsible for posting warnings (e.g. DIN EN ISO 13732-1:2008-12).
oduct properties	
Product type	Circular connector (cable-side)
nnector	
nsulating body	
Note	Order information: Order crimp contacts 6 x Ø 2 mm separately
Insulation body material	PA 6.6
Insertion/withdrawal cycles	100
Connection method	Crimp connection
Contact switching type	Socket
Application	Power
Number of positions	6
Connection profile	5+PE
Contact diameter Power contacts	2 mm
Litz wire cross-section Power contacts min.	0.25 mm²
Litz wire cross-section Power contacts max.	4 mm²
Rated current Power contacts	30 A
Note	for max. connection cross section
Rated voltage	630 V
Rated surge voltage	6 kV
Overvoltage category	III
Degree of pollution	3
Installation height	3000 m
Housing	
Housing material	GD-Zn
Type of locking	for standard and ONECLICK fast locking system
Pg screw connection	none
Degree of protection (plugged in)	IP66 / IP68 (2 m / 24 h)
Thread type	M23
Seal	
External cable diameter	14 mm 17 mm
Seal material	FKM
vironmental and real-life conditions	
Ambient conditions	
Ambient temperature (operation)	-40 °C 105 °C (see to derating)
Altitude	2000 m
Permanent temperature	125 °C (DIN EN 60512-9-2 / 1000 h)



https://www.phoenixcontact.com/us/products/1628843

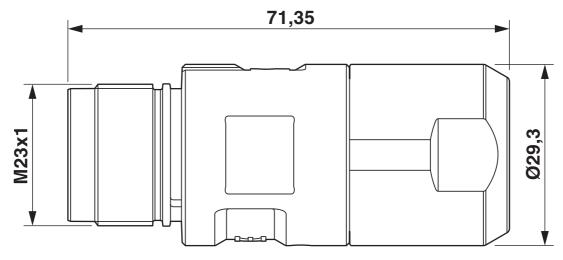


Drawings



I = current strength, ϑ = ambient temperature, 3 x 30 A (curve 1), 3 x 24 A (curve 2)

Dimensional drawing

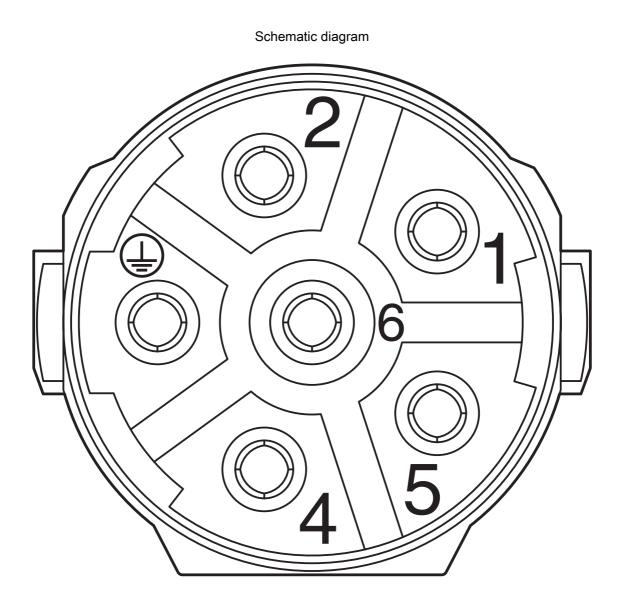


Dimensional drawing



1628843

https://www.phoenixcontact.com/us/products/1628843



Connector pin assignment



1628843

https://www.phoenixcontact.com/us/products/1628843

Approvals

To download certificates, visit the product detail page: https://www.phoenixcontact.com/us/products/1628843



UL Listed

Approval ID: E468743-20190627



cUL Listed

Approval ID: E468743-20190627

cULus Listed



1628843

https://www.phoenixcontact.com/us/products/1628843

Classifications

ECLASS

	ECLASS-11.0	27440102			
	ECLASS-12.0	27440116			
	ECLASS-13.0	27440116			
ETIM					
	ETIM 9.0	EC002635			
UNSPSC					
	UNSPSC 21.0	39121400			



1628843

https://www.phoenixcontact.com/us/products/1628843

Environmental product compliance

REACH candidate substance (CAS No.)

EU RoHS				
Fulfills EU RoHS substance requirements	Yes, No exemptions			
China RoHS				
Environment friendly use period (EFUP)	EFUP-E			
	No hazardous substances above the limits			
EU REACH SVHC				

No substance above 0.1 wt%



1628843

https://www.phoenixcontact.com/us/products/1628843

Accessories

FLANGE-M23PRO-PW - Square mounting flange

1055768

https://www.phoenixcontact.com/us/products/1055768





SF-20KS021 - Crimp contact

1621576

https://www.phoenixcontact.com/us/products/1621576



Crimp contact, Socket, turned, contact diameter: 2 mm, crimp range: $0.25~\text{mm}^2$.. 1 mm², Alternative product in accordance with RoHS II without Exemption 6c (Pb < 0.1 %) item no.: 1244461



1628843

https://www.phoenixcontact.com/us/products/1628843

SF-20KS022 - Crimp contact

1621577

https://www.phoenixcontact.com/us/products/1621577



Crimp contact, Socket, turned, contact diameter: 2 mm, crimp range: $1.5~\text{mm}^2$... $2.5~\text{mm}^2$, Alternative product in accordance with RoHS II without Exemption 6c (Pb < 0.1~%) item no.: 1244461

SF-20KS023 - Crimp contact

1621578

https://www.phoenixcontact.com/us/products/1621578



Crimp contact, Socket, turned, contact diameter: 2 mm, crimp range: 2.5 mm^2 ... 4 mm^2 , Alternative product in accordance with RoHS II without Exemption 6c (Pb < 0.1 %) item no.: 1244462



1628843

https://www.phoenixcontact.com/us/products/1628843

PROT-M23PRO-OT-IP20 - Plastic protective cap

1055753

https://www.phoenixcontact.com/us/products/1055753



Plastic protective cap, M23, degree of protection: IP20, series: M23 PRO

PROT-M23PRO-OT-IP67 - Plastic protective cap

1055749

https://www.phoenixcontact.com/us/products/1055749



Plastic protective cap, M23, degree of protection: IP67, series: M23 PRO Signal



1628843

https://www.phoenixcontact.com/us/products/1628843

M23PRO-VIB-ORING-OR - Sealing ring

1521137

https://www.phoenixcontact.com/us/products/1521137

Vibration O-ring, optional accessory for M23 PRO device connectors



M23PRO-VIB-ORING-GN - Sealing ring

1521138

https://www.phoenixcontact.com/us/products/1521138

Vibration O-ring, optional accessory for M23 PRO device connectors



Phoenix Contact 2024 © - all rights reserved https://www.phoenixcontact.com

Phoenix Contact USA 586 Fulling Mill Road Middletown, PA 17057, United States (+717) 944-1300 info@phoenixcon.com