SIEMENS

Data sheet

3RE4122-7CA31-1JH3





and do at home discussion	0:
product brand name	Siemens
product designation	Non-reversing motor starter
special product feature	Hand-Off-Auto Selector Switch, CPT Std Capacity 480/240:120V
General technical data	
weight [lb]	15 lb
Height x Width x Depth [in]	12 × 10 × 6 in
touch protection against electrical shock	NA for enclosed products
installation altitude [ft] at height above sea level maximum	6 560 ft
country of origin	Germany
Power and control electronics	
number of poles for main current circuit	3
type of voltage of the control supply voltage	AC
control supply voltage	
 at AC at 50 Hz rated value 	110 V
at AC at 60 Hz rated value	120 V
disconnector functionality	No
yielded mechanical performance [hp] for 3-phase AC motor	
at 200/208 V rated value	10 hp
• at 220/230 V rated value	10 hp
• at 460/480 V rated value	20 hp
● at 575/600 V rated value	25 hp
Contactor	
number of NO contacts for main contacts	3
operating voltage for main current circuit at AC at 60 Hz maximum	600 V
operating voltage at AC-3 rated value maximum	600 V
mechanical service life (operating cycles) of the main contacts typical	30 000 000
Auxiliary contact	
number of NC contacts for auxiliary contacts	1
number of NO contacts for auxiliary contacts	1
number of total auxiliary contacts maximum	8
contact rating of auxiliary contacts of contactor according to UL	10A@600V(A600), 2.5A@600V(Q600)
Coil	
apparent pick-up power of magnet coil at AC	79 VA
apparent holding power of magnet coil at AC	8.5 VA
operating range factor control supply voltage rated value of magnet coil	0.8 1.1
ON-delay time	8 40 ms
OFF-delay time	4 16 ms
Overload relay	

overload protection • overload protection • test function • external reset reset function adjustment range of thermal overload to number of NC contacts of auxiliary contacts of auxiliary contacts of auxiliary contacts at rating of auxiliary contacts of ovul. Enclosure degree of protection NEMA rating of the design of the housing	tacts of overload relay tacts of overload relay verload relay according to e enclosure voltage line-side votage line-side for v maximum permissible	Yes Yes Yes Manual, automatic and remote (with optional accessory) 7 10 1 1 5A@600VAC (B600), 1A@250VDC (R300) NEMA 3/3R/4/12 enclosure Dust- & watertight for outdoor use vertical Surface mounting and installation Screw-type terminals 18 21 lbf·in 2x (16 12), 2x (14 8)
test function external reset reset function adjustment range of thermal overload to number of NC contacts of auxiliary continumber of NC contacts of auxiliary contacts of overload trating of auxiliary contacts of overload trating of the design of the housing Mounting/wiring	tacts of overload relay tacts of overload relay verload relay according to e enclosure voltage line-side votage line-side for v maximum permissible	Yes Yes Manual, automatic and remote (with optional accessory) 7 10 1 1 5A@600VAC (B600), 1A@250VDC (R300) NEMA 3/3R/4/12 enclosure Dust- & watertight for outdoor use vertical Surface mounting and installation Screw-type terminals 18 21 lbf-in 2x (16 12), 2x (14 8)
● external reset reset function adjustment range of thermal overload to number of NC contacts of auxiliary contacts of auxiliary contacts of NC contacts of auxiliary contacts of overload trating of auxiliary contacts of overload trating of auxiliary contacts of overload trating of the design of the housing Mounting/wiring mounting position fastening method type of electrical connection for supply tightening torque [lbf·in] for supply type of connectable conductor cross-seadwG cables single or multi-stranded temperature of the conductor for supply type of electrical connection for load-side out type of connectable conductor cross-seaf tightening torque [lbf·in] for load-side out type of connectable conductor cross-seaf for load-side outgoing feeder single or retemperature of the conductor for load-side outgaining feeder single or retemperature of the conductor for load-side outgaining feeder single or retemperature of the conductor for load-side outgaining feeder single or retemperature of the conductor for load-side outgaining feeder single or retemperature of the conductor for load-side outgaining feeder single or retemperature of the conductor for load-side outgaining feeder single or retemperature of the conductor for load-side outgaining feeder single or retemperature of the conductor for load-side outgaining feeder single or retemperature of the conductor for load-side outgaining feeder single or retemperature of the conductor for load-side outgaining feeder single or retemperature of the conductor for load-side outgaining feeder single or retemperature of the conductor for load-side outgaining feeder single or retemperature of the conductor for load-side outgaining feeder single or retemperature of the conductor for load-side outgaining feeder single or retemperature of the conductor for load-side outgaining feeder single or retemperature of the conductor for load-side outgaining feeder single or retemperature of the conductor for load-side outgaining feeder single or retemperature of the conductor	tacts of overload relay tacts of overload relay verload relay according to e enclosure voltage line-side votage line-side for v maximum permissible	Yes Manual, automatic and remote (with optional accessory) 7 10 1 1 5A@600VAC (B600), 1A@250VDC (R300) NEMA 3/3R/4/12 enclosure Dust- & watertight for outdoor use vertical Surface mounting and installation Screw-type terminals 18 21 lbf-in 2x (16 12), 2x (14 8)
reset function adjustment range of thermal overload tr number of NC contacts of auxiliary contacts of NC contacts of auxiliary contacts of overload trating of the design of the housing Mounting/wiring mounting position fastening method type of electrical connection for supply tightening torque [lbf-in] for supply type of connectable conductor cross-seadwG cables single or multi-stranded temperature of the conductor for supply material of the conductor for supply type of electrical connection for load-side out type of connectable conductor cross-seafor load-side outgoing feeder single or retemperature of the conductor for load-side outgaining to the conductor for load-side outgaining the conductor for	tacts of overload relay tacts of overload relay verload relay according to e enclosure voltage line-side votage line-side for v maximum permissible	Manual, automatic and remote (with optional accessory) 7 10 1 1 5A@600VAC (B600), 1A@250VDC (R300) NEMA 3/3R/4/12 enclosure Dust- & watertight for outdoor use vertical Surface mounting and installation Screw-type terminals 18 21 lbf-in 2x (16 12), 2x (14 8)
adjustment range of thermal overload to number of NC contacts of auxiliary continumber of NO contacts of auxiliary continumber of NO contacts of auxiliary contacts of outline contact rating of auxiliary contacts of outline contact rating of auxiliary contacts of outline contacts are degree of protection NEMA rating of the design of the housing Mounting/wiring mounting position fastening method type of electrical connection for supply tightening torque [lbf-in] for supply type of connectable conductor cross-se AWG cables single or multi-stranded temperature of the conductor for supply material of the conductor for supply type of electrical connection for load-side outlype of connectable conductor cross-se for load-side outgoing feeder single or retemperature of the conductor for load-side outly material of the conductor for load-side outly material of the conductor for load-side of material of the conductor for load-side outly	tacts of overload relay tacts of overload relay verload relay according to e enclosure voltage line-side votage line-side for v maximum permissible	7 10 1 1 5A@600VAC (B600), 1A@250VDC (R300) NEMA 3/3R/4/12 enclosure Dust- & watertight for outdoor use vertical Surface mounting and installation Screw-type terminals 18 21 lbf-in 2x (16 12), 2x (14 8)
number of NC contacts of auxiliary contacts of NC contacts of auxiliary contacts of NC contacts of auxiliary contacts of NC contact rating of the design of the housing contact rating of the design of the housing contact rating mounting position fastening method type of electrical connection for supply type of connectable conductor cross-se AWG cables single or multi-stranded temperature of the conductor for supply material of the conductor for supply type of electrical connection for load-side of type of connectable conductor cross-se for load-side outgoing feeder single or material of the conductor for load-side of of the conductor for l	tacts of overload relay tacts of overload relay verload relay according to e enclosure voltage line-side votage line-side for v maximum permissible	1 1 5A@600VAC (B600), 1A@250VDC (R300) NEMA 3/3R/4/12 enclosure Dust- & watertight for outdoor use vertical Surface mounting and installation Screw-type terminals 18 21 lbf-in 2x (16 12), 2x (14 8)
number of NO contacts of auxiliary contacts and contact rating of auxiliary contacts of outlet. Enclosure degree of protection NEMA rating of the design of the housing Mounting/wiring mounting position fastening method type of electrical connection for supply tightening torque [lbf-in] for supply type of connectable conductor cross-se AWG cables single or multi-stranded temperature of the conductor for supply material of the conductor for supply type of electrical connection for load-side outget tightening torque [lbf-in] for load-side outget of connectable conductor cross-se for load-side outgoing feeder single or reference to the conductor for load-side outget of the conductor for load-side outget of the conductor for load-side outget of the conductor for load-side outgrid for load-side outget of the conductor fo	tacts of overload relay verload relay according to e enclosure voltage line-side ections at line-side for v maximum permissible	1 5A@600VAC (B600), 1A@250VDC (R300) NEMA 3/3R/4/12 enclosure Dust- & watertight for outdoor use vertical Surface mounting and installation Screw-type terminals 18 21 lbf-in 2x (16 12), 2x (14 8)
contact rating of auxiliary contacts of or UL Enclosure degree of protection NEMA rating of the design of the housing Mounting/wiring mounting position fastening method type of electrical connection for supply tightening torque [lbf·in] for supply type of connectable conductor cross-se AWG cables single or multi-stranded temperature of the conductor for supply material of the conductor for supply type of electrical connection for load-side of tightening torque [lbf·in] for load-side of the conductor cross-se for load-side outgoing feeder single or retemperature of the conductor for load-side of maximum permissible material of the conductor for load-side of of the conductor f	verload relay according to e enclosure voltage line-side ections at line-side for y maximum permissible	5A@600VAC (B600), 1A@250VDC (R300) NEMA 3/3R/4/12 enclosure Dust- & watertight for outdoor use vertical Surface mounting and installation Screw-type terminals 18 21 lbf-in 2x (16 12), 2x (14 8)
UL Enclosure degree of protection NEMA rating of the design of the housing Mounting/wiring mounting position fastening method type of electrical connection for supply tightening torque [lbf·in] for supply type of connectable conductor cross-se AWG cables single or multi-stranded temperature of the conductor for supply material of the conductor for supply type of electrical connection for load-side out type of connectable conductor cross-se for load-side outgoing feeder single or retemperature of the conductor for load-side outgoing feeder single or maximum permissible material of the conductor for load-side of of the conducto	e enclosure voltage line-side ections at line-side for / maximum permissible	NEMA 3/3R/4/12 enclosure Dust- & watertight for outdoor use vertical Surface mounting and installation Screw-type terminals 18 21 lbf-in 2x (16 12), 2x (14 8)
degree of protection NEMA rating of the design of the housing Mounting/wiring mounting position fastening method type of electrical connection for supply tightening torque [lbf-in] for supply type of connectable conductor cross-se AWG cables single or multi-stranded temperature of the conductor for supply material of the conductor for supply type of electrical connection for load-side of tightening torque [lbf-in] for load-side of type of connectable conductor cross-se for load-side outgoing feeder single or retemperature of the conductor for load-side of maximum permissible material of the conductor for load-side of of the conductor for l	voltage line-side ections at line-side for y maximum permissible	vertical Surface mounting and installation Screw-type terminals 18 21 lbf-in 2x (16 12), 2x (14 8)
design of the housing Mounting/wiring mounting position fastening method type of electrical connection for supply tightening torque [lbf-in] for supply type of connectable conductor cross-se AWG cables single or multi-stranded temperature of the conductor for supply material of the conductor for supply type of electrical connection for load-side tightening torque [lbf-in] for load-side ou type of connectable conductor cross-se for load-side outgoing feeder single or re temperature of the conductor for load-s maximum permissible material of the conductor for load-side of	voltage line-side ections at line-side for y maximum permissible	vertical Surface mounting and installation Screw-type terminals 18 21 lbf-in 2x (16 12), 2x (14 8)
mounting/wiring mounting position fastening method type of electrical connection for supply tightening torque [lbf-in] for supply type of connectable conductor cross-se AWG cables single or multi-stranded temperature of the conductor for supply material of the conductor for supply type of electrical connection for load-sid tightening torque [lbf-in] for load-side ou type of connectable conductor cross-se for load-side outgoing feeder single or temperature of the conductor for load-s maximum permissible material of the conductor for load-side of	ections at line-side for y maximum permissible	vertical Surface mounting and installation Screw-type terminals 18 21 lbf-in 2x (16 12), 2x (14 8)
mounting position fastening method type of electrical connection for supply tightening torque [lbf-in] for supply type of connectable conductor cross-se AWG cables single or multi-stranded temperature of the conductor for supply material of the conductor for supply type of electrical connection for load-side out type of connectable conductor cross-se for load-side outgoing feeder single or t temperature of the conductor for load-s maximum permissible material of the conductor for load-side of	ections at line-side for y maximum permissible	Surface mounting and installation Screw-type terminals 18 21 lbf·in 2x (16 12), 2x (14 8)
fastening method type of electrical connection for supply tightening torque [lbf·in] for supply type of connectable conductor cross-se AWG cables single or multi-stranded temperature of the conductor for supply material of the conductor for supply type of electrical connection for load-side of tightening torque [lbf·in] for load-side of type of connectable conductor cross-se for load-side outgoing feeder single or re temperature of the conductor for load-s maximum permissible material of the conductor for load-side of	ections at line-side for y maximum permissible	Surface mounting and installation Screw-type terminals 18 21 lbf·in 2x (16 12), 2x (14 8)
type of electrical connection for supply tightening torque [lbf·in] for supply type of connectable conductor cross-se AWG cables single or multi-stranded temperature of the conductor for supply material of the conductor for supply type of electrical connection for load-side outype of connectable conductor cross-se for load-side outgoing feeder single or remperature of the conductor for load-side outparties of the conductor for load-side outgoing feeder single or maximum permissible material of the conductor for load-side of	ections at line-side for y maximum permissible	Screw-type terminals 18 21 lbf-in 2x (16 12), 2x (14 8)
tightening torque [lbf-in] for supply type of connectable conductor cross-se AWG cables single or multi-stranded temperature of the conductor for supply material of the conductor for supply type of electrical connection for load-side tightening torque [lbf-in] for load-side ou type of connectable conductor cross-se for load-side outgoing feeder single or temperature of the conductor for load-s maximum permissible material of the conductor for load-side of	ections at line-side for y maximum permissible	18 21 lbf-in 2x (16 12), 2x (14 8)
type of connectable conductor cross-se AWG cables single or multi-stranded temperature of the conductor for supply material of the conductor for supply type of electrical connection for load-side outgetening torque [lbf-in] for load-side outgetening feeder single or temperature of the conductor for load-side outgetening for load-sid	/ maximum permissible	2x (16 12), 2x (14 8)
AWG cables single or multi-stranded temperature of the conductor for supply material of the conductor for supply type of electrical connection for load-side outghtening torque [lbf·in] for load-side outgoed type of connectable conductor cross-se for load-side outgoing feeder single or temperature of the conductor for load-smaximum permissible material of the conductor for load-side of	/ maximum permissible	
material of the conductor for supply type of electrical connection for load-sid tightening torque [lbf·in] for load-side ou type of connectable conductor cross-se for load-side outgoing feeder single or r temperature of the conductor for load-s maximum permissible material of the conductor for load-side of		60.00
type of electrical connection for load-sice tightening torque [lbf·in] for load-side outype of connectable conductor cross-se for load-side outgoing feeder single or temperature of the conductor for load-smaximum permissible material of the conductor for load-side of	de outgoing feeder	60 °C
tightening torque [lbf-in] for load-side outype of connectable conductor cross-se for load-side outgoing feeder single or retemperature of the conductor for load-smaximum permissible material of the conductor for load-side of	de outgoing feeder	CU
type of connectable conductor cross-se for load-side outgoing feeder single or r temperature of the conductor for load-s maximum permissible material of the conductor for load-side of		Screw-type terminals
for load-side outgoing feeder single or r temperature of the conductor for load-s maximum permissible material of the conductor for load-side of	utgoing feeder	18 21 lbf·in
maximum permissible material of the conductor for load-side of		2x (16 12), 2x (14 8)
	ide outgoing feeder	0° C
type of electrical connection of magnet	outgoing feeder	CU
Type or electrical confliction of magnet	coil	Screw-type terminals
tightening torque [lbf·in] at magnet coil		7 10 lbf·in
type of connectable conductor cross-se AWG cables single or multi-stranded	ections of magnet coil for	2x (16 12), 2x (14 8)
temperature of the conductor at magne permissible	t coil maximum	75 °C
material of the conductor at magnet coi	il	CU
type of electrical connection for auxiliar	y contacts	Screw-type terminals
tightening torque [lbf·in] at contactor for	auxiliary contacts	7 10 lbf·in
type of connectable conductor cross-se AWG cables for auxiliary contacts singl		2x (20 16), 2x (18 14)
temperature of the conductor at contact maximum permissible	•	75 °C
material of the conductor at contactor for	•	CU
type of electrical connection at overload contacts	,	Screw-type terminals
tightening torque [lbf-in] at overload relay for auxiliary contacts		7 10 lbf·in
type of connectable conductor cross-sections at overload relay for AWG cables for auxiliary contacts single or multi-stranded		2x (20 16), 2x (18 14)
temperature of the conductor at overload relay for auxiliary contacts maximum permissible		70 °C
material of the conductor at overload re	elay for auxiliary contacts	CU
Short-circuit current rating		
design of the fuse link for short-circuit protection of the main circuit required		Class J
design of the short-circuit trip		Thermal magnetic circuit breaker
maximum short-circuit current breaking	capacity (Icu)	
• at 240 V		5 kA
• at 480 V		5 kA
• at 600 V		5 kA
certificate of suitability		UL 60947-4-1
Approvals Certificates		
General Product Approval Test Certific		





Further information

Industrial Controls - Product Overview (Catalogs, Brochures,...)

www.usa.siemens.com/iccatalog

Industry Mall (Online ordering system)

https://mall.industry.siemens.com/mall/en/us/Catalog/product?mlfb=3RE4122-7CA31-1JH3

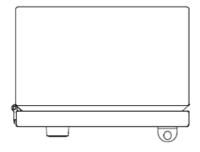
Search Datasheet in Service&Support (Manuals)

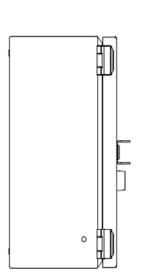
https://support.industry.siemens.com/cs/US/en/ps/3RE4122-7CA31-1JH3/man

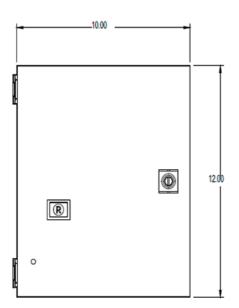
Image database (product images, 2D dimension drawings, 3D models, device circuit diagrams, EPLAN macros, ...) http://www.automation.siemens.com/bilddb/cax_de.aspx?mlfb=3RE4122-7CA31-1JH3&lang=en

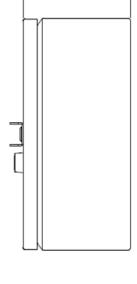
Certificates/approvals

https://support.industry.siemens.com/cs/US/en/ps/3RE4122-7CA31-1JH3/certificate

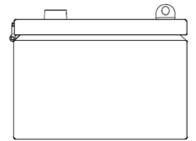








6.00



last modified: 4/15/2021 ☑