Your innovation. Accelerated.

Dual-Band Wi-Fi[®] 6 with a small-scale antenna

APPLICATION NOTE DUO mXTEND[™] (NN03-320)

THE MINIATURE DUO mXTEND[™] FOR Wi-Fi 6 DUAL-BAND

- Antenna component: DUO mXTEND[™] NN03-320
- Dimensions: 7.0 mm x 3.0 mm x 2.0 mm
- Frequency regions: 2400-2500 MHz and 4900-5875 MHz



Design your new Wi-Fi device with a tiny, slim and off-the-shelf chip antenna for 2.4 GHz + 5.0 GHz

Design your products today and include the latest Wi-Fi 6 standard with DUO mXTEND[™]. The miniature and slim DUO mXTEND[™] will enable you to design, build and go to market more quickly with your devices connected to the world's most prevalent communication technology: Wi-Fi. Use DUO mXTEND[™] to streamline your innovation while meeting the cost, size and power consumption specifications of your Wi-Fi device.

DUO mXTEND[™] provides **custom performance in an off-the-shelf package**. Owing to its unique Virtual Antenna[™] technology, the performance of this chip antenna can be optimized using simple circuit design on any hardware platform while still providing the benefits of an off-the-shelf antenna component that needs no mechanical or supply chain customization. Use Ignion's <u>Antenna Intelligence Cloud</u> **online tool** to get a sample matching circuit design for your Wi-Fi device using a DUO mXTEND[™] chip antenna in as little as 24h and get your product design process moving quickly and without surprises.


Thanks to its miniature size of only **7.0 x 3.0 x 2.0 mm**, this tiny antenna booster fits in just about any platform and because of this small size and footprint, it is ideal for wireless platforms where an **internal antenna solution is embedded** in a **NxN MIMO** architecture. Despite its tiny volume of **only 21mm³**, DUO mXTENDTM has been designed to optimize radiation efficiency to maximize your **connectivity throughput and range** while minimizing **power consumption**.

TABLE OF CONTENTS

1. P	RODUCT DESCRIPTION NN03-320	4
2. E	VALUATION BOARD	5
2.1.	QUICK REFERENCE GUIDE	5
2.2.	EVALUATION BOARD	5
2.3.	VSWR AND EFFICIENCY	6
2.4.	MATCHING NETWORK	7
3. R	ECOMMENDED ANTENNA FOOTPRINT FOR NN03-320	8
3.1.	RADIATION PATTERNS, GAIN AND EFFICIENCY	9

1. PRODUCT DESCRIPTION NN03-320

The DUO mXTEND[™] antenna booster is a versatile antenna product specifically designed for wireless devices or modules with **small space** requirements. It offers **high antenna efficiency** in a very reduced antenna package. Thanks to its versatility, the same antenna component can be used to operate in one or multiple communication services, including Wi-Fi, 5G, GNSS, Bluetooth, or UWB in a single port or dual-port (multi-RAT) configuration. This application note is focused on illustrating how the DUO mXTEND[™] can be used to operate in Wi-Fi 6 dual-band in a single port configuration, ranging from **2.4GHz up to 5.875GHz**.



Material: The DUO mXTEND[™] antenna booster is built on glass epoxy substrate.

APPLICATIONS

- Access points/mesh nodes
- Smart home
- IP cameras
- Gaming devices
- Wireless printers
- In-vehicle infotainment
- Automotive V2X
- Health monitoring devices

BENEFITS

- High efficiency
- Small size
- Cost-effective
- Easy-to-use (pick and place)
- Off-the-Shelf Product (no customization is required)

The DUO mXTEND[™] antenna booster belongs to a new generation of antenna solutions based on the Virtual Antenna[™] technology owned by Ignion. This technology replaces conventional and custom antenna solutions with a new class of antenna boosters, delivered in the form of a new range of miniature and off-the-shelf chip antenna components. These new chip antennas are multiband and multipurpose. They fit in a variety of wireless platforms to provide a wireless link for many different communication services. By using a Virtual Antenna[™] component, the design becomes more predictable than when using a custom solution, making the whole process *cost effective, faster, and easier.*

2. EVALUATION BOARD


2.1. QUICK REFERENCE GUIDE

Technical features	2.4 – 2.5 GHz	4.9 – 5.875 GHz				
Average Efficiency	> 65%	> 65%				
Peak Gain	4.1 dBi	3.8 dBi				
VSWR	< 2.0:1	< 3.0:1				
Radiation Pattern	Omnidirectional					
Polarization	ear					
Weight (approx.)	0.11 g.					
Temperature	-40 to + 125 °C					
Impedance	50 Ω					
Dimensions (L x W x H)	7.0 mm x 3.0 mm x 2.0 mm					

2.2. EVALUATION BOARD

The Evaluation Board EB-NN03-320-C-WF integrates the DUO mXTEND[™] antenna booster to provide operation in the frequency region going from 2.4 GHz to 2.5 GHz and 4.9GHz to 5.875 GHz, through a single input/output port.





Measure	mm
Α	80
В	40
С	75
D	15
E	5
F	2

Tolerance: ±0.2 mm

F: Distance between the DUO mXTEND[™] antenna booster and the ground plane.
Material: The evaluation board is built on FR4 substrate. Thickness is 1 mm.
Clearance Area: 15 mm x 5.0 mm (DxE)

Figure 1 - Evaluation board dimensions.

Please note that the DUO mXTENDTM is a versatile antenna solution that can cover additional frequency ranges to those covered in this document. If your device will operate in any other band, please contact to <u>support@ignion.io</u> for assistance.

2.3. VSWR AND EFFICIENCY

This section explains the antenna performance in terms of VSWR (Voltage Standing Wave Ratio) and Total Efficiency results versus frequency (GHz) for the Wi-Fi dual-band frequency bands.

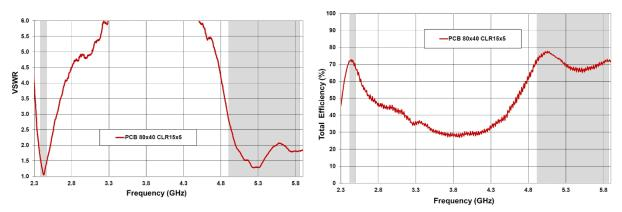


Figure 2 – VSWR and Total Efficiency for the 2.4 – 2.5 GHz frequency range and for the 4.9 – 5.875 GHz frequency range (Figure 1).

	2.4 – 2.5GHz			4.9 – 5.875GHz						
DUO mXTEND™	ኺ a 2400MHz	ቢ a 2500MHz	Min	Max	Αv. ηa	ኺ a 4900MHz	ኺ a 5875MHz	Min	Max	Αν. ηa
On the corner	70.0	67.3	67.3	72.8	71.1	71.4	72.2	65.2	77.8	70.9

Table 1 - Antenna efficiency considering a PCB of 80mm x 40mm for 2.4 - 2.5GHz and 4.9 - 5.875GHz frequency ranges (**Figure** 1).

DUO mXTEND[™] operates at the required Wi-Fi dual-band frequency spectrum with high efficiency values.

2.4. MATCHING NETWORK

The DUO mXTEND[™] antenna booster requires a matching network to connect to your Wi-Fi transceiver. This section describes the recommended matching network topology and values (Figure 3) for the Wi-Fi dual-band solution shown in the Evaluation Board (Figure 1).

Thanks to its versatility, the DUO mXTEND[™] antenna booster can easily be tuned to cover the Wi-Fi spectrum through simply adjusting the matching network. The excellent tuning possibilities of the DUO mXTEND[™] make it ideal for avoiding unnecessary product redesigns each time your product specifications and operating frequencies vary. It allows you to easily adapt your design to different applications, market segments, and devices through maintaining the same antenna part and just adjusting the design of the matching network.

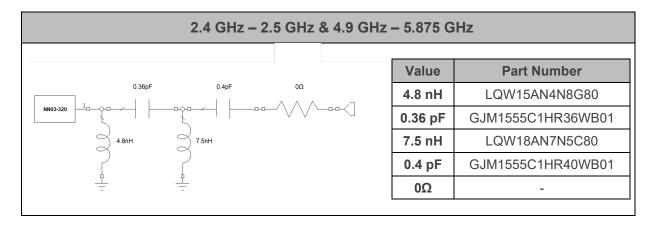


Figure 3 – Matching network implemented in the Evaluation Board (Figure 1) for covering Wi-Fi dual-band

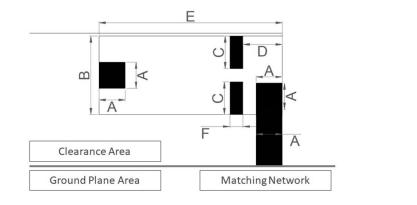
The antenna performance is always conditioned by its operating environment. Different devices with different printed circuit board sizes, components near the antenna, displays, batteries, covers, connectors, etc. may need different matching networks. Accordingly, it is highly recommendable to place pads compatible with 0402 and 0603 SMD components for a matching network as close as possible to the feeding point of the antenna element in the ground plane area, and not in the clearance area. This provides a degree of freedom to tune the DUO mXTEND[™] antenna booster once the design is finished and takes into account all elements of the system (batteries, displays, covers, etc.). To ensure optimal results, the use of high-quality factor (Q) and tight tolerance components is also highly recommended (e.g. Murata components (Figure 3)).

If you need assistance to design your matching network beyond this application note, please contact <u>support@ignion.io</u>, or if you are designing a **different device size** or a **different frequency band**, **we can assist you** in less than 24 hours. Please, try our free-of-charge¹ Antenna Intelligence Cloud, which will get you a complete design report including a custom matching network for your device in 24h¹. Additional information related to NN's range of R&D services is available at: <u>https://ignion.io/rdservices/</u>

¹See terms and conditions for a free Antenna Intelligence Cloud service in 24h at: <u>https://www.ignion.io/antenna-intelligence/</u>

3. RECOMMENDED ANTENNA FOOTPRINT FOR NN03-320

The DUO mXTEND[™] antenna booster (NN03-320) must be placed as close as possible to the corner of the PCB with the feeding line aligned with the longest side of the board to get the best performance. See below the recommended footprint dimensions (Figure 4).

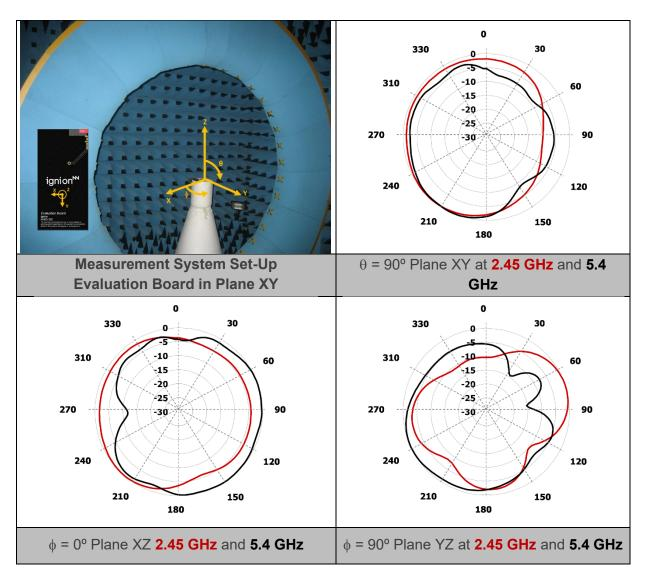


mm
1.0
3.0
1.25
1.5
7.0
0.5

Tolerance: ±0.05mm

Figure 4 - Footprint dimensions for the DUO mXTEND[™] (NN03-320) antenna booster placed on the corner.

3.1. RADIATION PATTERNS, GAIN AND EFFICIENCY



		2.4 – 2.5 GHz	4.9 – 5.875 GHz	
	Peak Gain	4.1 dBi	3.8 dBi	
Gain	Average Gain across the band	1.2 dBi	2.9 dBi	
	Gain Range across the band (min, max)	3.0 <> 4.1 dBi	1.0 <> 3.8 dBi	
	Peak Efficiency	72.8 %	77.8 %	
Efficiency	Average Efficiency across the band	71.1 %	70.9 %	
	Efficiency Range across the band (min, max)	67.3 – 72.8 %	65.2 – 77.8 %	

Table 2 - Antenna Gain and Efficiency within the 2.4 - 2.5 GHz band and the 4.9 - 5.875 GHz band. Measurements made on the evaluation board and in the Satimo STARGATE 32 anechoic chamber.



Do you need more help with your antenna for your device?

Use our **Antenna Intelligence Cloud online tool** and get your ready-to-test antenna design simulated specially for your platform **free of charge**¹, and in **24 hours**.

ignion.io/antenna-intelligence/

The DUO mXTEND[™] antenna booster and other Ignion products are based upon proprietary Virtual Antenna[™] technology that is protected by one or more of the following <u>https://ignion.io/files/Patent-list-NN.pdf</u>

All information contained within this document is the property of Ignion and is subject to change without prior notice. Information is provided "as is" and without warranties. The copy or reproduction of this information without prior approval is prohibited.

Ignion is an ISO 9001:2015 certified company. All our antennas are lead-free and RoHS and REACH compliant.



ISO 9001: 2015 Certified

Your innovation. Accelerated.

Contact: support@ignion.io +34 935 660 710

Barcelona

Av. Alcalde Barnils, 64-68 Modul C, 3a pl. Sant Cugat del Vallés 08174 Barcelona Spain

Shanghai

Shanghai Bund Centre 18/F Bund Centre, 222 Yan'an Road East, Huangpu District Shanghai, 200002 China

New Dehli

New Delhi, Red Fort Capital Parsvnath Towers Bhai Veer Singh Marg, Gole Market, New Delhi, 110001 India

Tampa

8875 Hidden River Parkway Suite 300 Tampa, FL 33637 USA